Renewable Electricity Supply: Alternative Energies for Remote Areas in Argentina

UTN-Facultad Regional Paraná

English II 2023

Gian Bertolin - Ian Clos - Facundo Romero

This work is an EFL engineering student project. The pictures and content in this presentation are only used for educational purposes. If there is any copyright conflict, they will be immediately removed.

Electronics Engineering Department

PARANÁ

01

Lack of electricity

Expensive and challenging network infrastructure


Impact on well-being and social equity







Achieving an improvement in the percentage of the population with access to electricity requires primarily clean energy sources





The objective of this presentation is to analyze the main concerns regarding the lack of access to electricity in remote areas and discuss three possible alternative energy sources.



Map of the Presentation



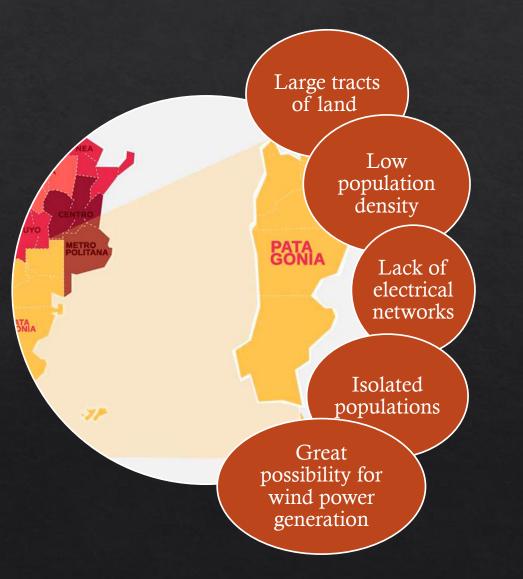
This presentation is expected to contribute to the analysis of the viability of the implementation of renewable energy sources to provide electricity in remote areas.





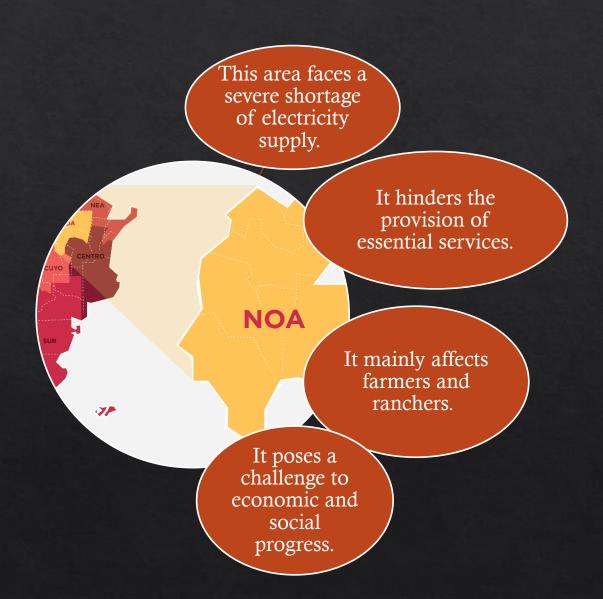
Areas without electricity

The southern Patagonia



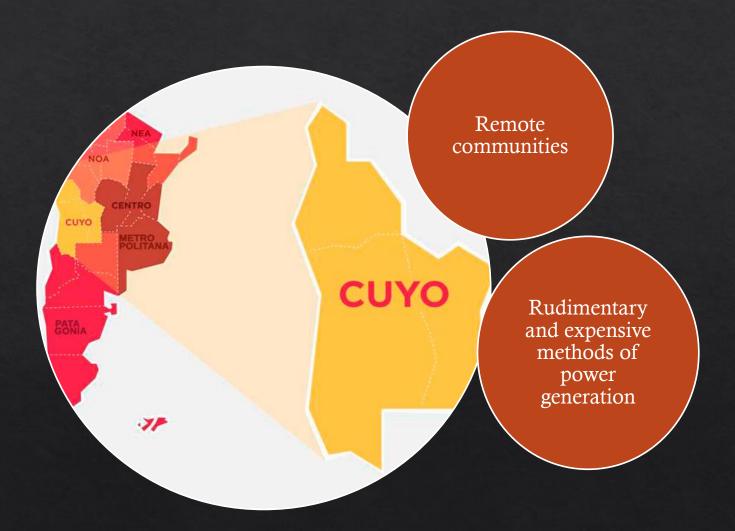
"Patagonia", Cfcultura, 2019

The northwest



"Nortwest", Cfcultura, 2019

The Cuyo region





Current Possible Solutions

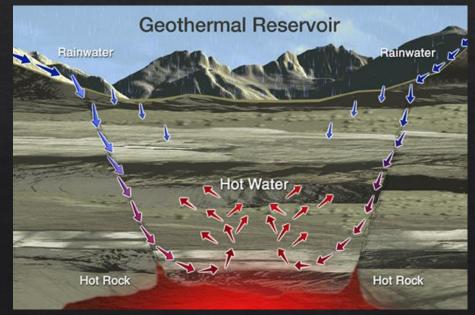
A. Geothermal energy generation

According to IRENA, geothermal energy is the heat released from the core of the Earth.

This presentation delves into three primary technologies employed in geothermal energy generation: direct dry steam plants, flash plants, and binary plants.



Geothermal plants



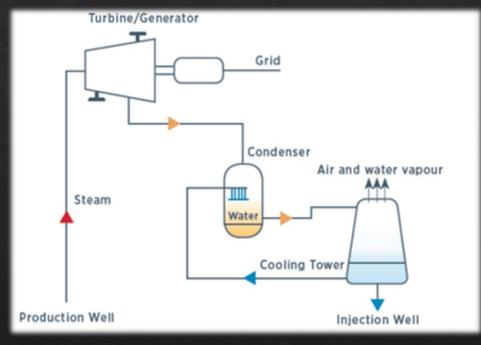
Geothermal reservoir

These photos by unknown author are under license CC BY-SA-NC

1. Dry Steam Plants (Direct Dry Steam)

They use steam at 150°C or higher, and, generally, the steam entering the turbine must be 99.995% dry to avoid scaling or erosion in the turbine.

The size of this type of plants ranges from 8 Mega Watts (MW) to 140 MW.

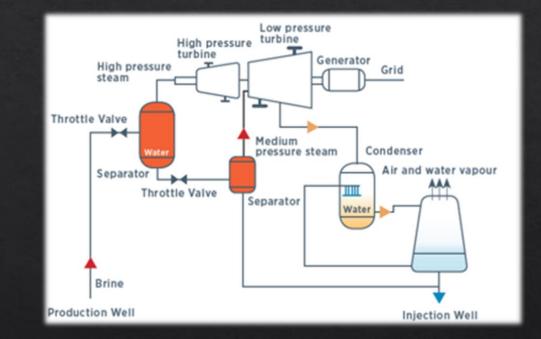


"Dry steam plant scheme", M. González, G. Siroit, and M. Morrone, Sep. 2019

2. Flash Plants

Flash plants work best when temperatures are higher than 180°C.

Flash plants vary in size depending on the climate. They are single-flash (0.2 – 80 MW), double-flash (2 – 110 MW) or triple-flash (60 – 150 MW).

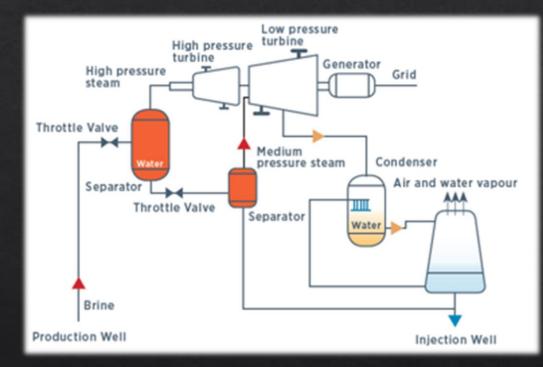


"Flash plant scheme", M. González, G. Siroit, and M. Morrone, Sep. 2019

3. Binary Plants

They operate at temperatures between 100°C and 250°C.

The size of binary plants varies between 1 MW and 50 MW.



"Binary plant scheme", M. González, G. Siroit, and M. Morrone, Sep. 2019

B. Solar Energy Generation

Solar panels convert solar energy into electricity.

The electrons released from the silicon atoms generate a flow of electrical current.

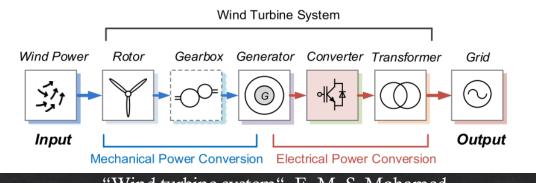
This energy is controlled by a charge regulator and stored in a battery bank.

Most appliances use alternating current (AC).



[&]quot;Components of 3G-SHSs", M. H. Fernandez-Fuentes, A. A. Eras-Almeida, and M. A. Egido-Aguilera, Jan. 2021

C. Eolic Energy Generation



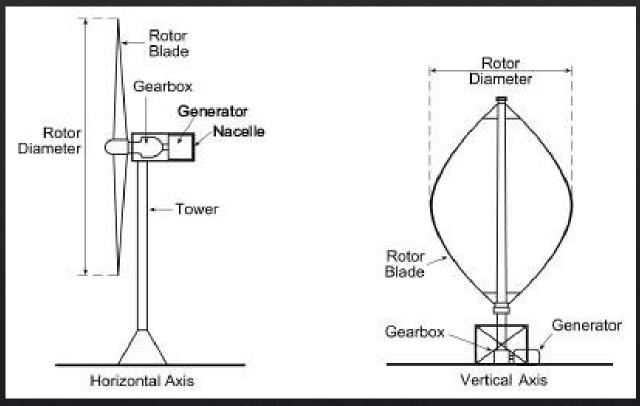
"Wind turbine system", E. M. S. Mohamed

The gearbox facilitates efficient energy conversion.

The converter then transforms the direct current (DC) into alternating current (AC) for distribution.

There are two types of wind turbines: horizontal axis and vertical axis.

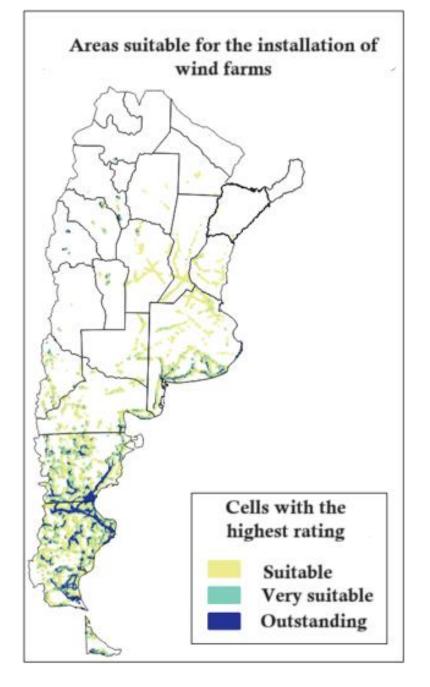
Vertical axis wind turbines vs Horizontal axis wind turbines



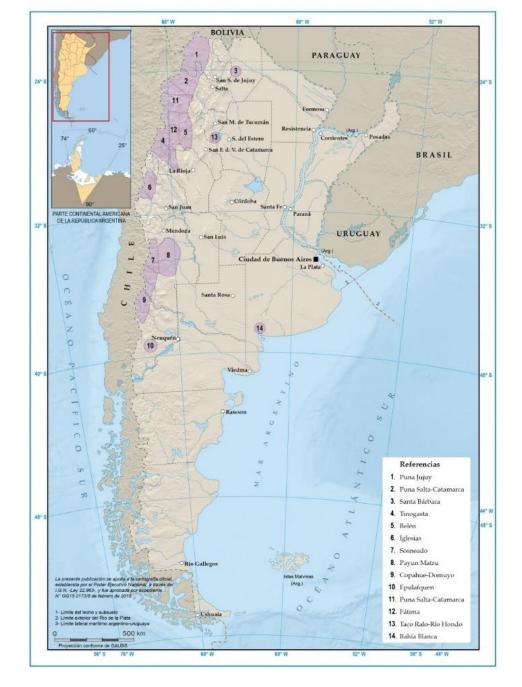
"Horizontal and Vetical Axis", E. M. S. Mohamed



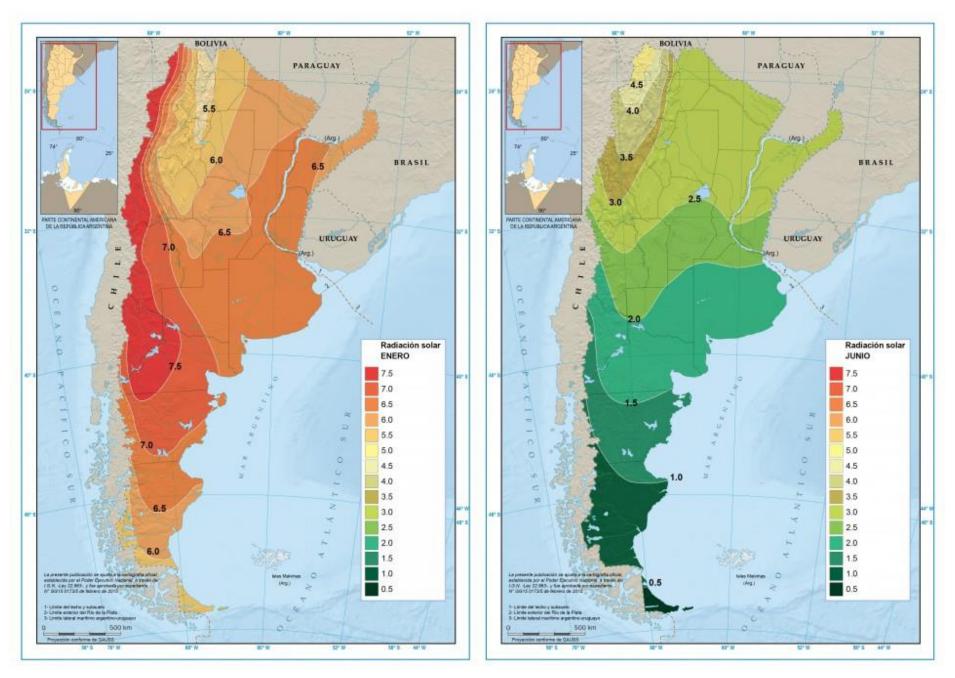
Brief Feasibility Analysis



"Eolic potential map", Fundación YPF, 2023



"Geothermal potential map", F. Carmona, Dec. 2018



"Solar radiation map", Fundación YPF

Energy generation systems: viability assessment

Northwestern Argentina: Due to its climate and mountainous topography, solar powered-SHS systems are the optimal and viable solution.

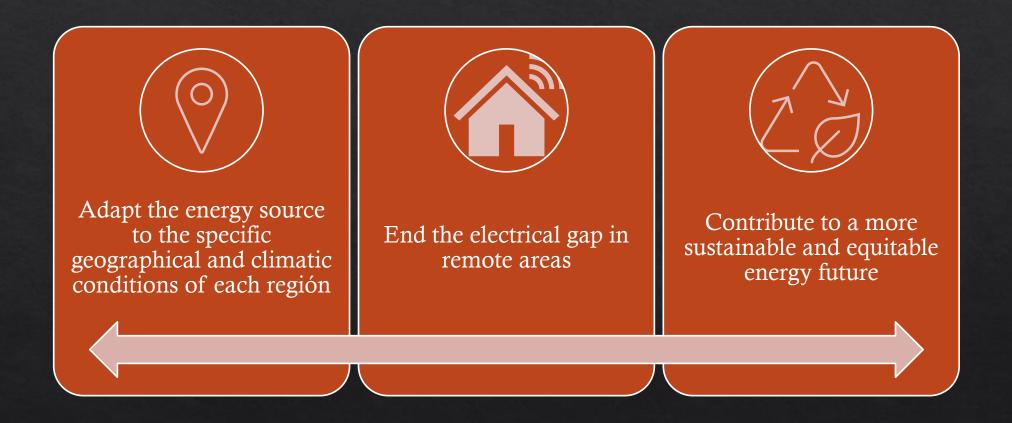
Cuyo region:

Geothermal energy can provide a constant generation base while solar energy can increase generation capacity during sunny days.

Southern Patagonia:

Its constant, high-speed winds makes it an ideal climate for the efficiency of horizontal-axis wind turbines.

Conclusion



References

[1] G. Jacinto, S. Carrizo and S. Gil "Energía y pobreza en la Argentina", <u>https://www.petrotecnia.com.ar/junio18/Petro/EnergiaPobreza.pdf</u> (accessed May. 20, 2023).

[2] Consejo Federal de Cultura "Proyectos Regionales," Cfcultura.com.ar, 2019. https://www.cfcultura.com.ar/proyectos-regionales/ (accessed Nov. 01, 2023).

[3] M. González, G. Siroit, and M. Morrone, "Energía Geotérmica. Estado del Arte de la Tecnología de generación de energía eléctrica a partir de la geotermia," Sep. 2019. Accessed: Sep. 18, 2023. [Online]. Available: <u>https://www.argentina.gob.ar/sites/default/files/geotermia__septiembre_2019.pdf</u>

[4] M. H. Fernandez-Fuentes, A. A. Eras-Almeida, and M. A. Egido-Aguilera, "Characterization of Technological Innovations in Photovoltaic Rural Electrification, Based on the Experiences of Bolivia, Peru, and Argentina: Third Generation Solar Home Systems," *Sustainability*, vol. 13, no. 6, p. 3032, Jan. 2021. Accessed: Sept. 19 2023. doi: <u>https://doi.org/10.3390/su13063032</u>. [Online]. Available: <u>https://www.mdpi.com/2071-1050/13/6/3032</u>

[5] F. Blaabjerg, and K. Ma. "Wind Energy Systems This Paper Reviews Application of Power Electronics in Wind Energy Systems," *Proceedings of the IEEE*, vol. 105, no. 11, 2017. Accessed Sept. 19 2023. doi: <u>https://doi.org/10.1109/JPROC.2017.2695485</u> [Online]. Available: <u>https://ieeexplore.ieee.org/stamp/stamp.jsp?arnumber=7927779</u>

[6] E. M. S. Mohamed "Design of a pitch angle control system for a horizontal axis small wind turbine" *THES*. Doi: 10.13140/RG.2.2.27324.36487 [Online]. Available: <u>https://www.researchgate.net/figure/Horizontal-and-vertical-axis-wind-turbine6_fig3_311714269</u>

[7] Fundación YPF, "Mapa de potencial geotérmico," *Educ.ar*, 2023. <u>https://energiasdemipais.educ.ar/edmp_recurso/mapa-de-potencial-geotermico/</u> (accessed Nov. 01, 2023).

[8] F. Carmona. "Development and Analysis of a New Solar Radiation Atlas for Argentina from Ground-Based Measurements and CERES_SYN1deg Data," The Egyptian J. of Remote Sensing and Space Sci, vol. 21, no. 3, pp. 211–217 Dec. 2018. Accessed Oct. 10th 2023 <u>https://doi.org/10.1016/j.ejrs.2017.11.003</u>. [Online]. Available: <u>https://www.sciencedirect.com/science/article/pii/S1110982316300801?via%3Dihub</u>

[9] Fundación YPF, "Mapa de radiacion solar," *Educ.ar*, 2023. <u>https://energiasdemipais.educ.ar/edmp_recurso/mapa-de-radiacion-solar/</u> (accessed Nov. 01, 2023).

Renewable Electricity Supply: Alternative Energies for Remote Areas in Argentina

UTN-Facultad Regional Paraná

English II 2023

Gian Bertolin - Ian Clos - Facundo Romero

This work is an EFL engineering student project. The pictures and content in this presentation are only used for educational purposes. If there is any copyright conflict, they will be immediately removed.

Electronics Engineering Department

PARANÁ